A New Silicon Mediated Rearrangement of Epoxides

lan Cutting and Philip J. Parsons

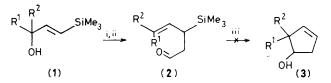
Department of Chemistry, The University, Southampton, SO9 5NH, U.K.

Epoxides (4) rearrange when treated with stannic chloride in dry dichloromethane giving allylic alcohols (6).

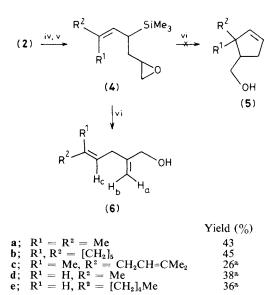
Silicon mediated cyclisations are now powerful tools in the synthetic chemist's armoury,^{1,2} and we were attracted by the possibility of using the Claisen rearrangement to generate a precursor for variously substituted five-membered rings (3)

(Scheme 1). As in our hands, all attempted cyclisations failed, we decided to employ epoxides (4) to study the desired cyclisations (Scheme 2).

Epoxides (4) were formed in good yield from (2) using



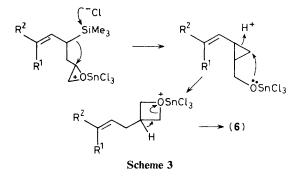
Scheme 1. Reagents: i, Hg(OAc)₂-EtOCH=CH₂; ii, heat; iii, Lewis acid.



^a This yield refers to the *trans*-isomer.

Scheme 2. Reagents: iv, PhSCH₂Li-tetrahydrofuran; v, Et₃O⁺-BF₄⁻; NaOH; vi, SnCl₄.

Johnson's method.³ Treatment of (4) with stannic chloride in dichloromethane did not give (5) as expected, but the allylic alcohols (6) were obtained. Other Lewis acids failed to give this result.



Thus, when stannic chloride (10 mol %) was added to a solution of (4) (1 mol. equiv.) in dichloromethane at 0 °C, a red colour was observed which faded on warming the mixture to room temperature. The reaction mixture was poured into saturated brine, extracted with ether and concentrated. Purification on silica gave (6).‡ We are now extending this reaction to other systems in order to understand its mechanism. One possibility is that a four-membered oxo-tin species is responsible for the formation of (6) (Scheme 3).

We thank Dr. I. D. R. Stevens for very helpful discussions and the S.E.R.C. for a grant.

Received, 14th July 1983; Com. 943

References

- 1 B. M. Trost and J. E. Vincent, J. Am. Chem. Soc., 1980, 102, 5680.
- 2 I. Fleming, A. Pearce, and R. L. Snowdon, J. Chem. Soc., Chem. Commun., 1976, 182.
- 3 J. R. Shanklin, C. R. Johnson, J. Ollinger, and R. M. Coates, J. Am. Chem. Soc., 1973, 95, 3429.

[‡] All new compounds were characterised by n.m.r., i.r., and mass spectrometry. ¹H N.m.r. for (**6a**), δ 1.5 (1H, br.s, OH), 1.66 (3H, br.s, Me), 1.75 (3H, br.s, Me), 2.75 (2H, m, CH₂), 3.99 (2H, br.s, CH₂OH), 4.83 (1H, m, H_a), 4.96 (1H, m, H_b), and 5.18 (1H, m, H_c).